



VISIONDOME





External Wall Mount



External Swan Neck

Mount

High Speed Pan, Tilt and Zoom Camera

UK Manufacture

Designed and manufactured in the UK

Multi Protocol integration

The VisionDome range comes with multi-protocols as standard allowing complete integration with many leading DVR's, Matrices and IP systems.

On Screen Display (OSD)

VisionDome's OSD enables full access to all functions using either 3rd party protocols or 360 Vision control systems.

Structured Cabling

The VisionDome can have built in structured cabling connections to save installation costs, for use with the 360 Vision structured cable control systems.

Creative Privacy Zones

32 privacy zones are available with simple joystick positioning and sizing.

Extreme Low light capability

Frame integration cameras give usable video images as low as 0.01 lux.

Colour/Mono cameras

The VisionDome range includes 18x, 28x, or 44x zoom with Autofocus featuring Sony ExView, Wide Dynamic Range (WDR) camera technology which gives excellent low light performance. 360 Vision software enables the colour/mono switch over levels to be specific lighting conditions.

Fast Shutter option

For optimum performance with automatic number plate recognition systems.

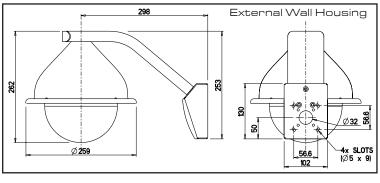
Warranty

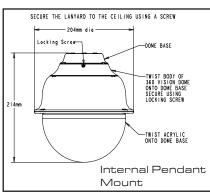
3 years manufacturers warranty

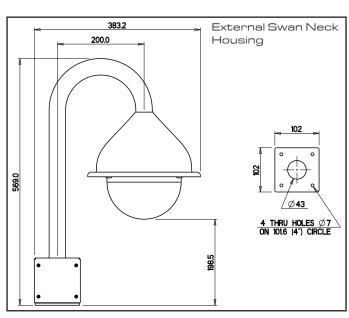


Internal Wall Mount

PRODUCT SPECIFICATION	Sony 18x Col/Mono	Sony 28x Col/Mono	Sony 44x Col/Mono
Colour/Mono	Yes	Yes	Yes
Imager	1/4" type Super-HAD CCD II	1/4" type Super-HAD CCD II	1/4" type Super-HAD CCD II
Zoom - Optical + Digital	18x, 12x	28x, 12x	44x,12x
Zoom - Total	216x	336x	528x
Line Resolution	670	670	670
Horizontal view angle	2.8°(T)-48°(W)	2.1°(T)-55.8°(W)	1.6°(T)-68.8°(W)
Lens Size	4.1 - 73.8mm	3.5 - 98mm	3.06 - 134mm
Min Sensitivity - colour	O.4 Lux	O.4 Lux	0.6 Lux
Min Sensitivity - mono Int	0.01 Lux	0.01 Lux	0.01 Lux
Signal Noise Ratio	>50dB	>50dB	>50dB
Freeze Presets	Yes	Yes	Yes
PRODUCT FEATURES	ALL units have the following functions		
Video Output	1 V p to p, 75Ω		
Scanning	PAL or NTSC		
Focus/Iris	Auto/Manual		
Presets	360		
Tours	4 (max 90 presets per tour)		
Learned Patrols	4 mimic tours - up to 30 minutes duration each		
Privacy Zones	Up to 32		
Telemetry	Coaxial or RS485		
Protocols - includes	360 RS485/Coax, Pelco P/D/Coax, Ultrak RS485, VCL RS485/Coax, Mark Mercer RS485/Coax		
Variable pan speed/coverage	0.1 - 400°/sec, 360° continuous rotation, absolute positioning		
Variable tilt speed/coverage	0.1 - 200°/sec, 90°, absolute positioning		
Auto Homing	Goes to preset, tour or mimic tour after prescribed time		
Col/Mono Changeover	4 levels - 3 fixed, 1 custom/user defined		
Operating temperature	-40°C to +60°C		
Power	24vac/dc		
Mounting options	Wall, Corner, Pole and Soffit		
Certification	Safety Mark: CE approval ; Ingress IP66 (External Version)		







All trademarks are used courtesy of registered owners. Vision Dome is a registered trademark of 360 Vision Technology Ltd. The manufacturer reserves the right to change specifications without notice.



360 Vision Technology LtdUnit 7 Seymour Court Manor Park Runcorn Cheshire WA7 1SY UK Tel:+44 (0)870 903 3601 Fax:+44 (0)870 903 3602 info@360visiontechnology.com

www.360visiontechnology.com

